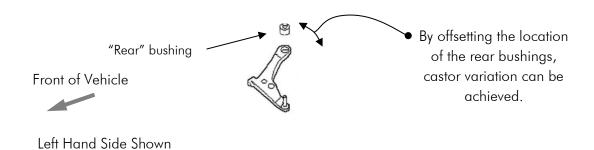
## Fitting Instructions #2085IS



### Toyota Celica / Toyota RAV4

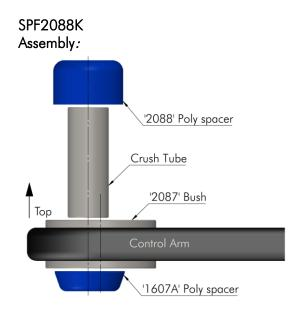
### Front Lower Control Arm Rear Bushing (To suit Right-hand drive vehicles)



*Note:* Polyurethane bushes must be fitted to both sides of the vehicle.

- o Wheel align the vehicle before the job is started and note castor settings;
- o Remove the control arms from the vehicle;
- Remove original shell part from the control arms with the use of a hydraulic press and suitable pressing tools;
- With reference to the diagrams, the kit number that you have purchased and the settings required, align the bushing in the control arms, so that the hole in the bushing is positioned to give the desired caster result;
- O Using the grease supplied, generously lubricate the outside of the steel tube, the polyurethane inside of the steel shell parts, and the inside of the polyurethane spacer washers. Push the steel crush tubes into the bushes. A hand press may be required to insert the steel tube, as there can be significant crush;
- o Grease the faces of the polyurethane spacer washers, and push them onto the tubes. The spacers are to be arranged as depicted in the diagram below (Larger face of spacers must face the new bushing);
- o Refit the control arms with the new bushes and washers into the vehicle;
- Wheel align vehicle and check new settings;
- o All mounting bolts are to be tightened to manufacture's specifications with the vehicle at ride height.

# SPF2085K, SPF2086K and SPF2087K Assembly: '2085A' Poly spacer Crush Tube '2085' or '2087' Bush Control Arm '2085A' Poly spacer

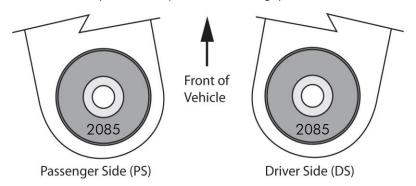


# Fitting Instructions #2085IS

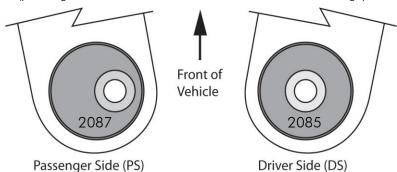


As viewed from the top of the control arm, looking down on rear bushing.

Kit #2085K – Standard Replacement (No caster change)

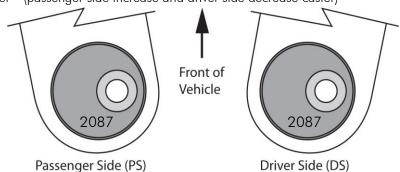


**Kit #2086K** – To counteract a slight pull to the left Single Offset – (passenger side caster increase & driver side no caster change)



Kit #2087K – To counteract a strong pull to the left

Double Offset – (passenger side increase and driver side decrease caster)



**Kit #2088K** – Performance settings Double Offset and Anti Lift

