


Page 1 of 3

WHITELINE Performance pitch-stopmount is designed to significantly improve engine power delivery to wheels by removing unwanted engine float/twist.

 Raise vehicle evenly and safely support.

Never rely on a Jack only.



Performance Pitch-Stop Mount

N.B: This instruction sheet should be used in conjunction with the workshop manual and proper safety procedures followed.

Application - Mazda 3 inc MPS - Ford Focus inc RS

Always refer complete catalogue listing

Contents - 1x performance aluminium mount with poly bushing


- 1x M12 Allen Bolt

- Grease



• Proceed to remove OE mount - unbolt the 2 bolts as per images.

N.B: It is recommended that a licenced workshop or tradesperson carry out the above procedure and that workshop manual and relevant safety procedures are followed in addition to the above.



Continued - Page 2 of 3

• Remove old mount from vehicle

Performance Pitch-Stop Mount


N.B: This instruction sheet should be used in conjunction with the workshop manual and proper safety procedures followed.





- Loosen steel bracket to assist with install refer left image.
- Lightly grease new mount bushing face - this will help with install. Place in position as per left image.

N.B: It is recommended that a licenced workshop or tradesperson carry out the above procedure and that workshop manual and relevant safety procedures are followed in addition to the above.



Continued - Page 3 of 3

Performance Pitch-Stop Mount

N.B: This instruction sheet should be used in conjunction with the workshop manual and proper safety procedures followed.

- Bolt up new mount as per image below.
- Tighten all bolts to 65 Nm
- Road test then re-check all bolts after 100kms travelled.



N.B: It is recommended that a licenced workshop or tradesperson carry out the above procedure and that workshop manual and relevant safety procedures are followed in addition to the above.