## Install Guide Front Lower Control Arms - with Offset Bushings

This instruction sheet should be used in conjunction with the workshop manual and proper safety procedures followed.

#### Important - these arms are best suited for lifted trucks

• Raise vehicle evenly and safely support.

Never rely on a Jack only.

#### Tip - best to lubricate all threads prior to disassemble.

- Proceed to remove front wheels.
- Un-bolt ball joint from hub (re-use OE bolts here)
- Un-bolt camber bolts.

### Important - note camber bolt orientation in vehicle before removing.

• Lightly grease new bushing side faces with supplied grease.

**Application** - Toyota Prado 2002-10

- Toyota 4 Runner 2002-09
- Toyota Tacoma 2004-15

Always refer complete catalogue listing

**Contents** - 2x complete lower arms

- with offset bushings
- with new camber bolts
- grease





- Lightly grease new bushing side faces with supplied grease.
- Proceed to bolt up new control arms.

Refer page 2

It is recommended that a licenced workshop or tradesperson carry out the above procedure and that workshop manual and relevant safety procedures are followed in addition to the above.

# Install Guide Front Lower Control Arms - with Offset Bushings

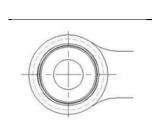
This instruction sheet should be used in conjunction with the workshop manual and proper safety procedures followed.

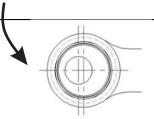
Continued - page 2

Lubricate new bolt threads.

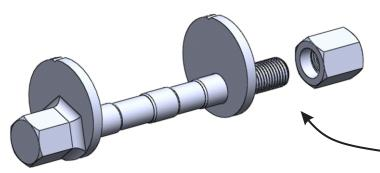
Important - note supplied nuts have a thread recess - refer image below.

Image of off-set bushing - as view from rear of RH arm





Gives o.6 degree camber change with maximum offset



During assemble - note thread recess in nut. This should be screwed on first.

- Bolt up ball joint with original bolts.
- A wheel alignment is required immediately after install.
- Re-check all bolts after 100kms



It is recommended that a licenced workshop or tradesperson carry out the above procedure and that workshop manual and relevant safety procedures are followed in addition to the above.